

EPRA International Journal of Research and Development (IJRD)

Volume: 5 | Issue: 6 | June 2020 - Peer Reviewed Journal

HUDCO: RATIO ANALYSIS AS A REFLECTION OF FINANCIAL PERFORMANCE

Dr. Navneet Joshi

Professor, Jagan Institute of Management Studies, Near Rithal Metro Station, Rohini-sector-5, New Delhi

Sanjive Saxena

Associate Professor, Jagan Institute of Management Studies, Near Rithal Metro Station, Rohinisector-5, New Delhi

Sakshi, Kathuria

PGDM Student, Jagan Institute of Management Studies, Near Rithal Metro Station, Rohini-sector-5, New Delhi

Article DOI: https://doi.org/10.36713/epra4594

ABSTRACT

The current business environment has forced business units to devise innovative means and mechanisms so as to stay competitive in the market. This necessitates the need for constantly evaluating their performance measures. Business units have identified several measures which depict the performance yet ambiguities remain with respect to what is appropriate measure for performance measurement. Ratio analysis is one such measure which business units have been using for sufficient period of time. Yet there exists certain points of consideration which form the basis for this paper and their convergence into research question namely (a) What constitutes ratio analysis and (b) Which of the component of ratio analysis, has the greatest contribution? While addressing these questions, HUDCO's secondary data is used as a base. Ratio analysis is used to depict the measure of performance while descriptive statistics is used for data interpretation. Findings indicate that there is no single component which dominates the contribution and that ratio analysis itself has several components for measurement parameters.

KEY WORDS: Components, Descriptive Statistics, Measurements, Ratio Analysis

INTRODUCTION

HUDCO was established in the year 1970, with the purpose of increasing the speed of housing and urban development of the country. With the passage of time, HUDCO has developed into a premier institution by offering techno financial services including consultancy for housing needs of the country. However, with the passage of time and with the entry of other competitors in the market, the financial analysis of HUDCO needs to be reviewed. This is primarily due to the fact that in order to remain competitive in the market and in order to sustain at the global level, the business units are required to be take stock of the assets which may necessarily includes the



EPRA International Journal of Research and Development (IJRD)

Volume: 5 | Issue: 6 | June 2020 - Peer Reviewed Journal

stock of financial health. Ratio analysis is one such tool which depicts an indication of financial health of the business unit.

In simple terms, ratio analysis provides an over view of the financial position of company to many of the stakeholders including investors, financers, bankers, government bodies and the like. The importance of ratio analysis lies in the fact that over a period of time, analysts have struggled with the process of analyzing the business health in terms of financial transactions. However, ratio analysis as a measure is relatively new technique which has stood the test of time.

RESEARCH METHODOLOGY

The research methodology for this paper followed a structured approach. It commenced with the process of identifying the topic of the study. After several discussions and deliberations, the topic was finally agreed on account of interest.

Once the topic was finalized, the literature review was conducted. The review of the literature was carried by means of several research articles, newspaper clippings pertaining to HUDCO's financial performance and other journals associated with the research process.

An extensive review of the literature, provided the research gap and which led to the formulation of research question. Upon the formulation of the research question, the data collection methodology was deployed. The methodology took into consideration the data concerned with the research question. Descriptive statistics was deployed for the purpose of data collection.

LITERATURE REVIEW

Several researchers in their study have studied ratio analysis from different perspective. According to Penman & Nissim (2001) during their study for the analysis of ratio analysis and equity valuation for the period comprising of 1996 to 1999 concluded that the ratio analysis depicted certain trends and patterns when they are deployed for the purpose of forecasting. On the other hand, Carl B, Collier (2004) in their study concluded that financial ratio analysis is complicated and is dependent on the type of the industries in which the business unit is operating. They based their conclusion while studying the financial analysis for Motorola corporation. On the other hand, Vijay S & Mehta, B (2012) concluded in their study that ratio analysis and the financial performance of the company is impacted by the various subsidies provided by the government from time to time and that this is likely to impact the overall financial health of the company.

Table 1 below depicts the summarized findings of the literature review based on the secondary data from various sources.

Researchers	Research Objective	Findings
Doron Nissim, Stephen H. Penman (2001)	To study the practical implication of Ratio Analysis and Equity Valuation for the period (1996- 1999)	It forecasted the time series behavior of many ratios and their typical "long-run, steady-state" levels were documented.
Henry W. Collier, Timothy Grai,Steve Haslitt and Carl B.	To construct a financial and industry analysis for Motorola corporation	It demonstrates that that financial ratio analysis is complicated for companies that it does not so easily fall into a single industry.
Prof. Vijay S Patel, Prof Chandresh B Mehta	This paper attempts to study the profitability ratio of Krishak Bharati Co-operative Ltd. For 2000-2009	Its study reveals that the income of the company is based on the subsidy provided by the government, therefore the Company should try to minimize the operating expenses so as to maintain profit and it should not back too much on the subsidy.
Haile Melkamu Biru	To analyze the financial performance of Dashen bank of	Dashen bank of Ethiopia results reflected that it was



EPRA International Journal of Research and Development (IJRD)

Volume: 5 | Issue: 6 | June 2020 - Peer Reviewed Journal

	Pd : :	1
	Ethiopia	becoming a prominent and
		financially strong bank and
		had been attractive to
		investors to invest in, but still,
		it reflected the need for
		improvement in loan default
		and efficiency to generate
		revenue from earning assets.
Omar Durrah, Abdul Aziz	To examine the relationship	The study pointed the
Abdul Rahman, Syed	between liquidity ratios and	existence of a positive
Ahsan Jamil, Nour Aldeen	indicators of financial performance	relationship between (quick
Ghafeer	(profitability ratios) in the food	ratios, defensive interval
	industrial companies listed in	ratio) and operating cash flow
	Amman Bursa during the period	margin. There is a positive
	(2012-2014)	relationship between liquidity
		ratios (current ratio, quick
		ratio, cash ratio) and return
		on assets
Sugandha Sharmaand Dr.	To investigate the financial health	The study pointed how ratios
Navneet Joshi	of ITC over 10 years. The research	help in understanding the
	paper aims at measuring the	sustained value creation, high
	financial soundness of ITC using	operating profits and high in
	Ratio analysis.(2006-2015)	terms of cash profits
Shreeda Shah Dr. Viral	To identify the variability in	The Directors of the company
Shah	profitability, liquidity, Solvency	should pay more attention to
	position in the Visa Steel	recover the financial position
	Limited.(2012-2013)	of the company.

THE RESEARCH QUESTION

A review of the extant literature resulted in the formulation of the following research question.

- a. What constitutes ratio analysis
- b. Which of the component of ratio analysis, has the greatest contribution

RESEARCH OBJECTIVE:

The research objective pertains to seeking the answers to the research question. The domain addressed through the research objective is the study of the financial rations of HUDCO.

Data Collection

The collection of the data for this paper was well structured. The structuring was done on the basis of the findings arising out of the literature review. A brain storming session was conducted amongst the authors and later it was decided to include the data collection process for the past 5 years of HUDCO. The reason attributed to the freezing of the data 5 years included the determination of trends and patterns which were conducive to the research objective.

Data analysis

The data collective from the secondary sources was subjected to statistical analysis. While conducting statistical analysis, descriptive analysis was deployed. The reason for deploying descriptive analysis was the fact that the research was based on the secondary data collected over 5 years, can descriptive analysis, in principle is used to determine and understand the as is situation. In other words, it is conducive to the research objective.

DATA ANALYSIS & FINDINGS a. Earnings per share

EPS (Earning per share) is a financial ratio which indicates the net profit availability for the various equity shareholders. It is also known as profitability ratio and is used indicates the per share earning capacity of a firm.

The graph below depicts the EPS of HUDCO for the year 2015-19. An analysis of the graph reveals

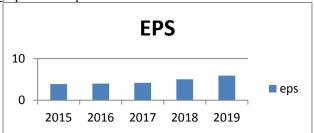


SJIF Impact Factor: 7.001 | ISI I.F. Value: 1.241 | Journal DOI: 10.36713/epra2016 ISSN: 2455-7838(Online)

EPRA International Journal of Research and Development (IJRD)

Volume: 5 | Issue: 6 | June 2020 - Peer Reviewed Journal

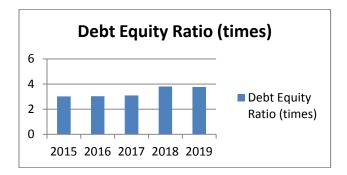
that EPS is increasing at the constant rate and that the financial performance in terms of the earning per share is promising. However, the graph fails to predict as to what types of share have gone into the analysis.



b. Debt Equity Ratio (times)

Debt Equity ratio reflects the ability of equity pertaining to shareholder to the cover the outstanding in case the business ir required to shutdown the business operations.

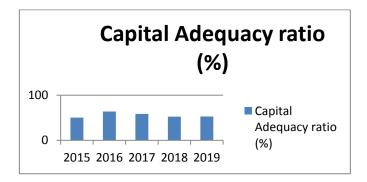
From the analysis of the graph it depicts that the business is capable to meet the requirements in case the business is required to be shutdown.



c. Capital Adequacy ratio

The capital adequacy ratio (CAR) depicts the measurement of a bank's available capital expressed as a percentage of a bank's risk-weighted credit

From the analysis it is evident that the capital adequacy ratio demonstrates a mixed trends and is fluctuating over the period under study.



d. Interest coverage ratio

The interest coverage ratio is used to depict the easiness of a company who can pay interest expenses for an outstanding debt.

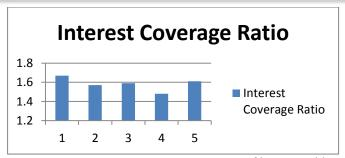
The analysis of the graph depicts that it is fluctuating over the period and that company position is unstable for the amount of the interest to be paid.



SJIF Impact Factor: 7.001 ISI I.F.Value:1.241 Journal DOI: 10.36713/epra2016 ISSN: 2455-7838(Online)

EPRA International Journal of Research and Development (IJRD)

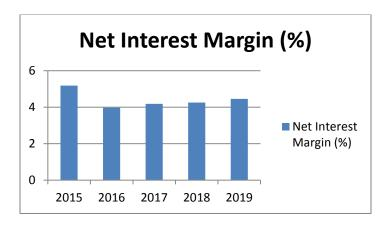
Volume: 5 | Issue: 6 | June 2020 - Peer Reviewed Journal



e. Net interest margin

Net interest margin (NIM) depicts the measure of the difference between an interest income which is generated by banks and other institutions and of the amount of interest paid to lenders as compared to interest-earning assets.

The analysis of the graph depicts that net interest margin is not uniform



CONCLUSION

The conclusion is answers the research question and reflects that the ratio analysis comprises of several components and that there is no single component which dominates the contribution

REFERENCES

- Tugas, F. C. (2012). A Comparative Analysis of the Financial Ratios of Listed Firms Belonging to the Education Subsector in the Philippines for the Years
- 2011. International Journal of Business and Social Science, 3(21).
- Collier, H. W., Grai, T., Haslitt, S., & McGowan, C. B. (2004). An example of the use of financial ratio analysis: the case of Motorola.
- 4. Nissim, D., & Penman, S. H. (2001). Ratio analysis and equity valuation: From research to practice. Review of accounting studies, 6(1), 109-154.
- Patel V, Mehta C (2012). A Financial ratio analysis krishak Bharati Cooprerative Limited. International Journal of Marketing, Financial Services & Management Research. Vol 1 Issue 10
- Durrah, O., Rahman, A. A. A., Jamil, S. A., &

- Ghafeer, N. A. (2016). Exploring the Relationship between Liquidity Ratios and Indicators of Financial Performance: An Analytical Study on Food Industrial Companies Listed in Amman Bursa. International Journal of Economics and Financial *Issues*, 6(2).
- Marques, J. P. D. C. A. (2011). Return on Equity: A comparison between companies in Portugal and Brazil: Similarities and Differences (Doctoral dissertation, Universidade Nova de Lisboa).
- Bansal, R. (2014). A Comparative Financial Study: Evidence from Selected Indian Retail Companies. Journal of Finance and Investment Analysis, 3(3), 13-35.
- Haile, M. B. (2014). Financial statement analysis of dashen bank of Ethiopia.ZENITH International Journal of Business Economics & Management Research, 4(6), 18-25.
- 10. Brigham, Eugene F. and Joel F. Houston. Fundamentals of Financial Management, Ninth Edition, Harcourt College Publishers, Fort Worth, 2001