

EPRA International Journal of Research and Development (IJRD)

Volume: 7 | Issue: 4 | April 2022

- Peer Reviewed Journal

EFFECTS OF LADDER AND PLYOMETRIC TRAINING ON AGILITY AMONG CRICKET PLAYERS

P. Mahesh

Physical Director, V.C.V. Shishu Vidyodaya Matric. Hr. Sec. School, Coimbatore, Tamilnadu.

ABSTRACT

The purpose of the study was to investigate the effects of ladder and plyometric training on agility among cricket players. To assist the study, thirty cricket players from V.C.V. Shishu Vidyodaya Matric. Hr. Sec. School, Coimbatore, Tamilnadu, India were selected as subjects at random and their ages between 13 to 16 years. The subjects were separated into three equal groups. Group-I performed ladder training, group-II performed plyometric training and group-III was control. Agility was assessed by Illinois agility run test. The subjects were involved with their respective training for a period of six weeks. At the end of the six weeks of the training post-tests were taken. The significant differences between the means of experimental group and control group for the pre-test and post-test scores were determined by paired 't' ratio and ANCOVA. The level of significance was fixed at 0.05 level of confidence for the degree of freedom 14. The ladder training and plyometric group produced significant improvement in agility. The 'f' values of the selected variables have reached the significant level. In the control group the obtained 'f' value on agility were failed to reach the significant level.

KEY WORDS: Agility, Ladder, Plyometric & cricket players.

INTRODUCTION

A ladder is an outstanding piece of training equipment and is useful to enhance body control and agility and increase the foot speed. For this training need not to go out and purchase the own Ladder, it is just as easy to use throw-down lines and as far as juniors are concerned, they may be found to be enhanced as there is no chance of their getting tangled up in the Ladder. The added advantage of lines is that the distance between them can be changed to suit various exercise patterns. Using a building block system of skill development is very important to achieve success in training with a Ladder. The training start with general expansion up to advanced skill development, from a full range of motion to smaller, quicker movements. Keeping in mind the principle of working from slow and controlled movements and moving onto fast, explosive movements as a teaching and learning progression will have a greater amount of success.

Plyometrics is the term given to exercises designed to increase the power of an athlete. It is defined as the equal of explosive strength and referred to by others as "speedstrength". In layman"s terms, the aim of plyometrics is to increase the explosiveness of the muscle allowing an athlete to run faster, jump further, or generate force at a greater rate. Plyometric training is a form of training that is used to help develop and enhance explosive power, which is a vital component in a number of athletic performances. This training method is meant to be used with other power development methods in a complete training program to improve the relationship between maximum strength and explosive power. The modern history of Plyometrics is somewhat brief but not relatively new. This technique was originated in Russia and Eastern Europe in the middle of 1960. The Soviets were very successful in the use of Plyometrics in their training programmes, especially in track and field. This technique was originally known as the "Shock Method of Training". Yuri Verhoshansky, a Russian coach whose success with jumpers is legendary, could very well be called the "Father of Plyometrics". He had tried and succeeded in increasing his athletes" reactive abilities by experimenting with exercises like the depth jump. He has been the leading researcher and coach most recognized with the spread of Plyometrics. He also has been credited with most of the forms of plyometric training that are still in use today (**Coetzee, 2007**).

METHODOLOGY

The reason of the study was to investigate the effects of ladder and plyometric training on agility among cricket players. To assist the study, thirty cricket players from V.C.V. Shishu Vidyodaya Matric. Hr. Sec. School, Coimbatore, Tamilnadu, India were selected as subjects at random and their ages between 13 to 16 years. The subjects were separated into three equal groups. Group-I performed ladder training, group-II performed plyometric training and group-III was control. Agility was assessed by Illinois agility run test. The subjects were involved with their respective training for a period of six weeks. At the end of the six weeks of the training post-tests were taken. The significant differences between the means of experimental group and control group for the pre-test and



SJIF Impact Factor 2022: 8.197 | ISI I.F. Value:1.241 | Journal DOI: 10.36713/epra2016 ISSN: 2455-7838(Online)

EPRA International Journal of Research and Development (IJRD)

Volume: 7 | Issue: 4 | April 2022

- Peer Reviewed Journal

post-test scores were determined by paired 't' ratio and ANCOVA. The level of significance was fixed at 0.05 level of

confidence for the degree of freedom 14.

RESULTS

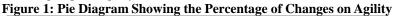
Name of the Group	Testing	Mean	SD	MD	Obtained 't'	Magnitude
	Period	Score			Ratio	of Changes
Ladder Training Group	Pre	18.25	0.93	2.04	4.91*	11.11
	Post	16.21	0.38			
Plyometric Training Group	Pre	18.14	0.75	1.67	3.84*	9.20
	Post	16.47	0.54			
Control Group (CG)	Pre	18.21	1.01	0.06	0.39	0.32
	Post	18.15	1.06			

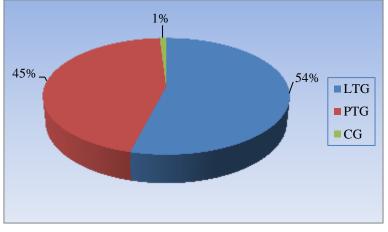
Table Value for 11 degrees of freedom is 2. 20

*Significant at 0.05 level of significance

Table-1 shows that the obtained't' values 4.91, 3.84 and 0.39 respectively of the ladder, plyometric and control groups are higher than the table value (2.14) required for significant at 0.05 level for 14 degrees of freedom. It exposed that significant mean differences existed on agility between the pre and post test scores of experimental groups. On the other hand, insignificant differences were found between the pre test and post test means of control group on agility as, the

obtained't' value 0.39 is lesser than the table value (2.14) required for significance. The result of the study produced 11.11%, 9.20% and 0.32% of improvement due to ladder, plyometric and control group on agility. The magnitude of changes on agility of ladder, plyometric and control groups are graphically shown in figure I for superior understanding.





The data collected from the three groups on agility was statistically analyzed by ANCOVA and the outcomes are presented in table 2

Table 2: Analysis of Covariance on Agility of Experimental and Control Groups

	Ladder Training	Plyometric Training	Control Group	S o V	SS	df	MS	Obtained 'F' ratio
Pretest Mean	18.25	18.14	18.21	В	0.21	2	0.10	0.13
SD	0.93	0.75	1.01	W	32.17	42	0.76	
Posttest Mean	16.21	16.47	18.15	В	11.06	2	5.53	7.00*
SD	0.38	0.54	1.06	W	33.18	42	0.79	
Adjusted Posttest	16.17	16.45	18.13	В	11.35	2	5.67	7.12*
Mean				W	32.64	41	0.79	

(Table value for df 2 & 42 and 2 & 41 is 3.21 & 3.22) *Significant at 0.05 level



SJIF Impact Factor 2022: 8.197 | ISI I.F. Value:1.241 | Journal DOI: 10.36713/epra2016 ISSN: 2455-7838(Online)

EPRA International Journal of Research and Development (IJRD)

Volume: 7 | Issue: 4 | April 2022

Table-2 reveals that the indicated that the obtained F-ratio for the pre-test means among the groups on agility were 18.25 for experimental group – I, 18.14 for experimental group – II and 18.21 for control group. The obtained Fratio 0.13 was lesser than the table F-ratio 3.21. Hence the pre-test mean F-ratio was insignificant at 0.05 level of significance for the degree of freedom 2 and 42. The posttest means were 16.21 for experimental group – I, 16.47 for experimental group – II and 18.15 for control group. The obtained F-ratio was higher than the table F-ratio 3.21. Hence the post-test mean F-ratio was significant at 0.05

level of confidence for the degree of freedom 2 and 42. The adjusted post-test means were 16.17 for experimental group – I, 16.45 experimental groups – II and 18.13 for control group. The obtained F-ratio 7.12 was higher than the table F-ratio 3.22. Hence the adjusted post-test mean F-ratio was significant at 0.05 level of confidence for the degree of freedom 2 and 41. It was concluded that there was a significant mean difference among ladder training group, plyometric training group and control group, in developing agility of the cricket players.

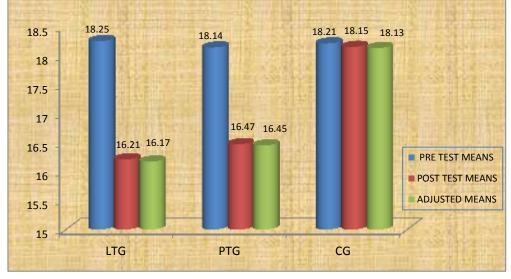
- Peer Reviewed Journal

Table 3: Scheffe"s Post Hoc Test on Agility of Experimental and Control Groups						
	Ladder	Plyometric	Control	MD	CI	
		T • •	G			

Ladder Training	Plyometric Training	Control Group	MD	CI
16.17	16.45		0.28	0.98
16.17		18.13	1.96*	0.98
	16.45	18.13	1.68*	0.98

Table-3 shows the post hoc analysis obtained on adjusted post test means. The mean difference required for the confidential interval to be significant was 0.98. It was observed that the ladder training and plyometric training group significantly improved agility better than the control group.

Figure 2: Graphical Representation of the Mean Values on Agility of Ladder, Plyometric and Control Groups (Unit of Measurements: Seconds)



DISCUSSION ON FINDINGS

The result of the study indicates that the experimental group namely ladder training group and plyometric training group had shown significant enhancement in agility among the cricket players. The control group cricket players had not shown significant changes in agility. The analysis of the study indicates that the ladder and plyometric groups had shown significant level difference in agility among cricket players. It is contingent from the literature and from the outcome of the present study. That methodically designed training develops dependent variables are very importance quilts for better performance in almost all sports and games. Hence it is concluded that systematically designed training may be programmes of all the discipline in order to achieve maximum given due recognition and implemented properly in the training performance. These findings are in accordance with the findings of **Senthil Kumaran** (2021)¹, **Abdul Halik** (2021)², **Jenith** (2021)³, **Senthil Kumaran** (2018)⁷ and **Ooraniyan** (2018)⁸

CONCLUSIONS

The ladder training group produced significant improvement in agility. The 'f' values of the



SJIF Impact Factor 2022: 8.197 ISI I.F. Value:1.241 Journal DOI: 10.36713/epra2016 ISSN: 2455-7838(Online)

EPRA International Journal of Research and Development (IJRD)

Volume: 7 | Issue: 4 | April 2022

selected variables have reached the significant level.

- The plyometric training group produced significant improvement in agility. The 'f' values of the selected variables have reached the significant level.
- In the control group the obtained 'f' value on agility were failed to reach the significant level.

REFERENCE

- 1. Senthil Kumaran, Jenith, Abdul Halik and Kodeeswaran (2021). Volleyball Players Skill Output in Response to Plyometric Training. Epra International Journal of Research and Development (IJRD), Volume-6, Issue-5, Pages: 176-179.
- Abdul Halik, Senthil Kumaran, Arun Kumar, Rajesh, Princy. Effect of Complex Training on Strength Endurance and Agility among Basketballers. International Journal of Research Publication and Reviews 2021; 2(8): 157-166.
- 3. Jenith, Senthil Kumaran, Kodeeswaran. Influences of Reaction Time and Agility Responce to Shadow Training among Tennis Players. EPRA International Journal of Multidisciplinary Research 2021; 7(5): 38-41.
- 4. Kodeeswaran, Abdul Halik and Senthil Kumaran (2021). Comparative Study on selected physical fitness Variables between Basketball and football referees. International journal of physical education, sports and health, Volume-8, Issue-3, Pages: 35-37.
- 5. B Vivekanth, V Vallimurugan (2019). Effect of Strength Training on Physical Fitness Variables of Intercollegiate Volleyball Players. International Journal of Applied Research; 5(6): 442-444
- 6. Vallimurugan, V., & Vincent, J. P. (2012). Effect of SAQ Training On Selected Physical Fitness Parameters of Men Football Palyers. International Journal of Advanted and Inovation Research, 1(2), 2278-7844.
- 7. Senthil kumaran. Impacts of Plyometric Training on Selected Physical Fitness Variables among Basketball Players. International Journal of Yoga, Physiotherapy and Physical Education 2018; 3(4): 52-54.
- 8. Ooraniyan and Senthil Kumaran. Effect of Game Specific Aerobic Training on Motor Fitness Components among Handball Players. International Journal of Yoga, Physiotherapy and Physical Education 2018; 3(4): 68-70.
- Guruvupandian and Dr. K. Murugavel. Influence of High Intensity Plyometric Training Program on Motor Fitness Variables of Intercollegiate Male Handball Players. International Journal of Applied Research 2017; 3(6): 536-539.
- Abraham B. Comparative effects of selected motor components of school level basketball players on plyometric, circuit training and circuit breaker programmes. International Online Multidisciplinary Journal Review of Research 2015;3(7):1-4.
- 11. Climstein M. The effect of six weeks of squat, plyometric and squat-plyometric training on power production. The Journal of Strength & Conditioning Research 1992;6(1):36-41.
- 12. Behpour N. Comparison of the effect of plyometric and weight training programs on vertical jumps in female basketball players. World Journal of Sport Sciences 2012;7(2):99-104.
- 13. Mehdipou A. The effect of plyometric circuit exercises on the physical preparation indices of elite handball player.

Facta universitatis-series: Physical Education and Sport 2012;10(2):89-98.

14. Maviş M. The effect of an 8-week plyometric training program on sprint and jumping performance. Serbian Journal of Sports Sciences 2013;7(1-4):45-50.

- Peer Reviewed Journal

- 15. Sampaio J. Short-term effects of complex and contrast training in soccer players vertical jump, sprint, and agility abilities. The Journal of Strength & Conditioning Research 2010;24(4):936-941.
- 16. Andrejić O. The effects of a plyometric and strength training program on the fitness performance in young basketball players. Facta universitatis-series: Physical Education and Sport 2012;10(3):221-229.
- 17. Asadi A. The effect of aquatic and land plyometric training on strength, sprint, and balance in young basketball players. Journal of Human Sports & Exercise 2011;6(1):101-111.
- 18. Asadi A. Effects of in-season plyometric training on sprint and balance performance in basketball players. Sport Science 2013;6(1):24-27.
- 19. Baker D. Acute effect of alternating heavy and light resistances on power output during upper-body complex power training. The Journal of Strength & Conditioning Research 2003;17(3):493-497.
- 20. Gayen A. Effects of plyometric training and resistance training on specific speed of basketball players. Paripex -Indian Journal of Research 2013;2(7):249-251.
- 21. Bavli O. Investigation the effects of combined plyometrics with basketball training on some biomotorical performance. Pamukkale Journal of Sport Sciences 2012;3(2):90-100.
- 22. Bavli O. Comparison the effect of water plyometrics and land plyometrics on body mass index and biomotorical variables of adolescent basketball players. International Journal of Sport and Exercise Science 2012;4(1):11-14.
- 23. Ashok, K. R., Balamurugan, B. & Karthik, R. V. (2012). Combined Effect of Plyometric Training and Skill Training on the Development of Fitness Related Parameters and Skill Performance variables among Male Volleyball Players. International Journal of Health, Physical Education and Computer Science in Sports. 8, 1.15-17.
- 24. Barrow, HM and McGee, RM. (1989). Practical measurement in physical education and sports, (4th ed.), Philadelphia, Lea and Febiger Ltd., p. 9-11.
- 25. Blair, I. C. (1990). The Promise of Plyometrics. Martial Arts Training