Chief Editor

Dr. A. Singaraj, M.A., M.Phil., Ph.D. Editor

Mrs.M.Josephin Immaculate Ruba

EDITORIAL ADVISORS

- Prof. Dr.Said I.Shalaby, MD,Ph.D.
 Professor & Vice President
 Tropical Medicine,
 Hepatology & Gastroenterology, NRC,
 Academy of Scientific Research and Technology,
 Cairo, Egypt.
- 2. Dr. Mussie T. Tessema,
 Associate Professor,
 Department of Business Administration,
 Winona State University, MN,
 United States of America,
- 3. Dr. Mengsteab Tesfayohannes,
 Associate Professor,
 Department of Management,
 Sigmund Weis School of Business,
 Susquehanna University,
 Selinsgrove, PENN,
 United States of America,
- 4. Dr. Ahmed Sebihi
 Associate Professor
 Islamic Culture and Social Sciences (ICSS),
 Department of General Education (DGE),
 Gulf Medical University (GMU),
 UAE.
- 5. Dr. Anne Maduka, Assistant Professor, Department of Economics, Anambra State University, Igbariam Campus, Nigeria.
- 6. Dr. D.K. Awasthi, M.SC., Ph.D. Associate Professor Department of Chemistry, Sri J.N.P.G. College, Charbagh, Lucknow, Uttar Pradesh. India
- 7. Dr. Tirtharaj Bhoi, M.A, Ph.D, Assistant Professor, School of Social Science, University of Jammu, Jammu, Jammu & Kashmir, India.
- 8. Dr. Pradeep Kumar Choudhury,
 Assistant Professor,
 Institute for Studies in Industrial Development,
 An ICSSR Research Institute,
 New Delhi- 110070, India.
- Dr. Gyanendra Awasthi, M.Sc., Ph.D., NET
 Associate Professor & HOD
 Department of Biochemistry,
 Dolphin (PG) Institute of Biomedical & Natural
 Sciences,
 Dehradun, Uttarakhand, India.
- Dem adum, Odarakhand, India.

 10. Dr. C. Satapathy,
 Director,
 Amity Humanity Foundation,
 Amity Business School, Bhubaneswar,
 Orissa, India.



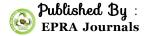
ISSN (Online): 2455-7838 SJIF Impact Factor (2017): 5.705

EPRA International Journal of

Research & Development

Monthly Peer Reviewed & Indexed International Online Journal

Volume: 3, Issue:9, September 2018



CC License





SJIF Impact Factor: 5.705 Volume: 3 | Issue: 9 | September | 2018 ISSN: 2455-7838(Online) EPRA International Journal of Research and Development (IJRD)

STUDY OF AWARENESS AND PERCEPTION OF MICRO IRRIGATION SYSTEM AND GOVERNMENT SCHEMES AMONG THE FARMERS IN GUJARAT STATE

Dr. Bhavik U. Swadia

GLS University (FOC), Ahmedabad, Gujarat, India

ABSTRACT

Water is an essential input for the crop production. Micro irrigation is having high potential for creating second green revolution in India. Drip irrigation is today's need of the hour as water - nature's gift to mankind, is not limited and free forever. Major Micro irrigation methods are Drip irrigation, Mini sprinkler irrigation, Sprinkler irrigation and Rain gun irrigation system. The Government is implementing various crop oriented subsidy schemes from its own fund resources besides various Centre-State Shared Schemes, Centrally Sponsored Schemes, Externally Aided Projects for the upliftment of farming community. This study entitled "Study of awareness and perception on Micro irrigation system and government schemes the farmers in Gujarat State" is a part of a project of Gujarat Green Revolution Company ltd. The study has covered four regions of Gujarat consisting of 8 districts and 32 villages. The basic objective of the study was to know the awareness and perception of the farmers regarding MIS and MI schemes in the study area. Both primary as well as secondary data were used to achieve the stipulated objectives of the study.

KEYWORDS: Agriculture, Irrigation, Gujarat, Water

INTRODUCTION

India is a country having population of 1.21 billion, which is growing at the rate of 17.64% (2001-11), where as world average population growth rate is only 1.3% per annum. The growth rate of Indian population has pressurized the Indian agriculture to produce more and more to feed its 1.21 billion people with limited cultivable land of only 141 m ha where 62 m ha is only irrigated. Water is the most important input playing a major role in critical growth stages of the plant. So, it has to be managed. That is why there is need of water management and the most appropriate solution is i.e. "micro irrigation" which supplies water to the plant root zone and increases the water use efficiency.

India has world"s largest irrigated area and presently 57 million hectares (90 million ha harvested) are irrigated. About two-third of the area is irrigated by groundwater and one third from surface water resources. The ultimate irrigation

potential is estimated as 139 million ha without the "River linking project" and 174 million ha upon its implementation. Present irrigation withdrawals are 534 km3 and are estimated to be 611 km3 in 2025 and 807 km3 by the year 2050.

The system is beneficial for farmers in increasing crop productivity and water-use efficiency, reducing fertilizer consumption (Fertigation through drip system) and electricity and labour consumption and enhancing income. Microirrigation (MI) has proved to be an efficient method in saving water and increasing water use efficiency as compared to the conventional surface method of irrigation, where water use efficiency is only about 35-40 percent.

The Centrally sponsored National Mission on Micro Irrigation (NMMI) was launched in June 2010 in addition to the earlier Micro Irrigation Scheme launched in January 2006. The Mission was implemented during the Eleventh Plan period for

enhancing water-use efficiency by adopting drip and sprinkler irrigation systems in all States and Union Territories for both horticulture and agricultural crops. The scheme provides assistance at 60 per cent of the system cost for small and marginal farmers and at 50 per cent for general farmers.

Since 2005-06, a sum of Rs. 2739 crore has been released by the Government of India under the scheme and 2.27 lakh ha brought under Micro irrigation (GOI, 2010).

MICRO IRRIGATION

There are a lots of methods of irrigation available in India like irrigation through well, tube well, canal water and micro irrigation. Micro irrigation is a technique majorly invented in Israel. It defines a family of irrigation systems that apply water through small devices. These devices deliver water onto the soil surface vey near to the plant or below the soil surface in the root zones of the plant.

Drip irrigation, also known as trickle irrigation or micro irrigation or localized irrigation, is an irrigation method which saves water and fertilizer by allowing water to drip slowly to the roots of plants, either onto the soil surface or directly onto the root zone, through a network of valves, pipes, tubing, and emitters. It is done with the help of narrow tubes which deliver water directly to the base of the plant.

Applications of Micro Irrigation:

Micro irrigation is applied to the various crops, plants as per types of land and cropping patterns. It can be applied in various areas like:

- In irrigated agriculture, micro irrigation is used extensively for row crops, mulched crops, orchards, gardens, green houses, and nurseries.
- In urban landscapes, micro irrigation is widely used with ornamental plantings.

All these micro irrigation methods help to solve the water scarcity, low farm yield, poor quality food and other problems.

LITERATURE REVIEW

Considering the rapid progress made under the Central Sponsored Scheme on Microirrigationovertheyears, GOIentrustedthetaskofc onducting "Evaluation study of CSS-MI" to NABARD consultancy Services Pvt. Ltd. (Nabcons). The result so evaluated is helpful to access the impact of the scheme on productivity, irrigation water use efficiency, savings in input use and labour use, constraints in adoption of the scheme has boosted the Micro irrigation development in such states were MI scheme implemented by the Central and State Government

alreadyinoperationlikeKarnataka,AndhraPradesh.In otherstatesthe implementation process has gradually

accelerated like Madhya Pradesh, Orissa, Gujarat and Punjab. (Anonymous 2009)

Primaflor farm, located in Almeria, produces different varieties of lettuces. To ensure that irrigation is undertaken in the most efficient manner, the farm has integral soil moisture meters within the growing crop to monitor soil moisture levels. These have sensors which monitor moisture levels over the time in order to adjust irrigation amounts from the pre-determined target levels. Any rise in moisture levels recorded shows that the crop has been over irrigated and the technician will reduce the subsequent applications of water to address this. It can be 25% more efficient than other methods of irrigation as it does not incur the losses through evaporation that topical applications of water are subject to. The farm has gone one step further with the introduction of a pressure compensated drip irrigation system, which is more expensive to purchase than the convention drippers but provides a higher degree of accuracy over the conventional system. (Anonymous, 2010)

Greece has the highest population dependent agriculture Europe. Between in 40% oftotal agricultural area is under irrigation, mostly for crops (approximately 70%), vines (4%) and trees (25%).Water often throughpublicnetworks. Withinthesenetworks, efficien tirrigation technologies have not been widely adopted. While surface water irrigation accounts for 35-40% and irrigation with sprinklers amounts to 50-55%, drip irrigation remains at 10% only. There is significant scope, therefore, to improve water productivity at the farm level by switching to more waterefficienttechniquesorbyimprovingcurrentsystem s.InGreece, for example, a significant proportion of cotton is grown using flood irrigation, which requires 20000 litres of flood water to produce a kilogram of harvested crop due to high levels of surface runoff and evaporation. Drip irrigation of cotton can require 7000 litres per kilogram of crop, although that is still seven times higher than the volume of water needed for the production of a kilogram of wheat. (Anonymous, 2010)

RESEARCH METHODOLOGY SOURCES OF DATA

Primary data were collected from the respondents with the help of semi structured questionnaire.

SAMPLING METHOD

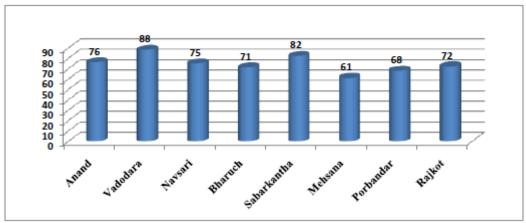
The sampling method was Non probability sampling under which convenience sampling technique was used.

SAMPLE SIZE

A sample of 256 respondents consisting of small, medium and large farmers as per their proportion in the population was selected and interviewed.

DATA ANALYSIS

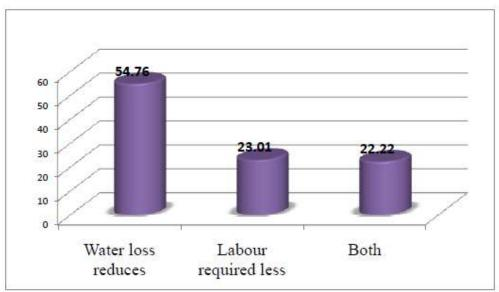
1. District wise awareness of MI Scheme



The awareness about the MI scheme in different districts of the Gujarat state sosurveyed was experienced well. Most of the farmers were known of the subsidyintroduction on MIS. Hence, they had installed MIS on their field. Majority ofthe farmers in Vadodara district were aware of the MI scheme regarding subsidyi.e.88%.

The major reason was that Gujarat Green Revolution Company Limited, agovernment facilitator for MI scheme has headquartered at Vadodara, nearbySavlitaluka(surveyed) in Vadodara district. Mehsana had least i.e. 61% microirrigation scheme awareness due to reason that majority of the farmers hadlivestock cultivation in Kaditaluka of Mehsana so surveyed.

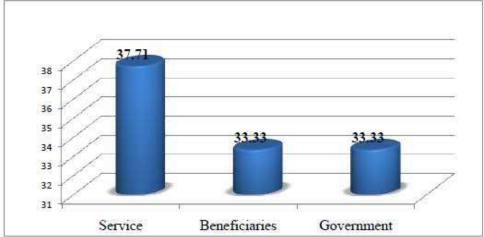
2. Reasons for MIS installation



It can be seen from above figure, 54.76% of the farmers had installed MIS inorder to conserve water. As water being the essential input and and requiredmuch and timely by the plant for growth. 23% of the farmers had installed due to the reason that now a day's labours in the villages are one of the

scarce factorthat affect farming. The less skilled manpower in the villages led to theinstallation of the mechanized way and reducing the cost of production andmaximizing the crop production.

3. Reasons for MIS installation only through GGRC

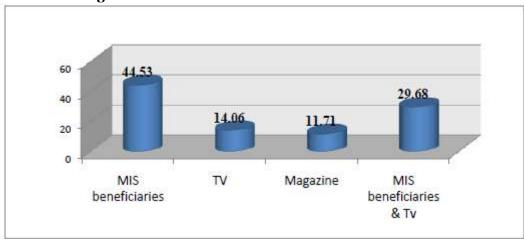


Above figure reveals that farmers had given several reasons of installation throughGGRC. Farmers were satisfied of the schemes of GGRC and its services(37.71%). GGRC used to visit the installed plot twice or thrice in two months. Regular visit by the company and the value addition services like e-capture atthe time of installation affected a lot. Hence, 37.71% of the farmers were satisfied of the services of the GGRC and hence, utilizing it. MIS beneficiaries(33.33%) i.e. friends, relatives and other

users in the villages also affected toutilize the scheme of GGRC and installation with registration in GGRC. 33.33% of the farmers had installed through GGRC due to the reason that it isgovernment organization and hence security is more in it.

About 49% of the farmers had installed MIS and 90% out of that had installed through GGRC scheme and other through private incorporation. 51% of the farmers had not yet installed MIS on their field.

4. Sources of Agricultural information



The farmers believes in learning by doing and seeing is believing. Mainlyfarmers were influenced through their friends, relatives i.e. beneficiaries. Thestudy showed that majority of farmers (44.53%) were influenced by MISbeneficiaries i.e. Friends, relatives. Television broadcastings like KrushiDarshan on DD Gujrati, and agricultural programmes on E TV Gujarati alsoinfluencing the farmers i.e. 14%. A few farmers were also influenced byMagazines like Jaljivan, Krushi Go vidya etc.

CONCLUSION

There is relatively less awareness about MIS in Mehsana district. Majority of the farmers were

engaged in Livestock cultivation and animal husbandry. The network of the Netafim India Private Limited is much more in the surveyed area. Out of 42 competitors and MIS suppliers, the result of Netafim was observed by the respondents, was brilliant with best services. There is high potential of MIS in Rajkot district. The farmers are well aware about the MI Scheme and MIS adoption is less. The reason is that the farmers were involved in adopting water harvesting technology. The awareness about the suppliers in Anand district is more but the installation is less. The reason for the more awareness is that Anand is located in between Vadodara and Ahmedabad. There are several head offices of several

MIS companies in Vadodara and Ahmedabad. Installation is less due to reason of more production of crops by farmers for own consumption of the farmers. In spite of 50% subsidy to farmers by GGRC, few farmers were observed for installing directly through the private entities. Hence, GGRC has to develop more effective extension services so that no farmers may go for private installation of MIS and get government benefits and security.

REFERENCES

- Anonymous(2010).Reporton "Waterconservationandte chnicalbrief", SAIplatform,Greece.http://www.irrigationtutorial.c omaccessedon 2/5/2012
- Anonymous(2010).Reporton "GujaratGreenRevolutio nAgriculture governance", Forbes India, New Delhi, India
- Anonymous(2008).Reporton "MicroirrigationSchemes inIndia", http://www.agricoop.nic.in accessed on 8/5/2012
- 4. Bhaskar,Rao,Mendhe,Suryavanshi (2010).Reporton"MicroirrigationManagement in Cotton" CICR, Nagpur, Maharashtra
- Business Standard (2011). "Gujarat plans big micro irrigation thrust", Business Standard, New Delhi, Feb 10th, 2012.
- 6. GoG (Government of Gujarat). (2012). "Agriculture Profile in Gujarat state" http://www.agri.gujarat.gov.in accessed on 10/5/2012
- GoG (Government of Gujarat). (2012). "Land Use Pattern in Gujarat state" http://www.gujaratindia.com accessed on 13/2/2012
- 8. GoG (Government of Gujarat). (2012). "Micro irrigation Scheme in Gujarat" www.ggrc.co.in accessed on 25/5/2012
- GoI (2010-11). "Economic survey", Ministry of finance, New Delhi. P: 197
- 10. GoI (2010) Report on "Evaluation study on Centrally Sponsored Scheme on MicroIrrigation", NCPH, Ministry of Agriculture, Dep artment of Agriculture and Cooperation, New Delhi
- GoI(2010). "National Mission on Micro irrigation", Ministry of Agriculture, Department of Agriculture and Cooperation, New Delhi. P: 3,8,20.
- 12. Jain R. B. (2007). Report on "Development of Micro irrigation" www.jains.com accessed on 6/5/2012.
- Narayanamoorthy (2010). Report on "Potential for Drip and Sprinkler irrigation in India", Hyderabad, A.P.
- TOI (Times of India), (2010). "Micro irrigation Scheme", The Times of India, Mumbai, May 12th, 2010.